











EMPLACAMENTO DAS ASSOCIADAS ABEIFA - 2016

VEÍCULOS IMPORTADOS

MARCA/MODELO		jan	fev	mar	abr	mai	jun	jul	ago	set	out	nov	dez	Total	
 ASTON MARTIN	Total	0	0	0	1	0	0	0	0	0	0	0	0	1	
	Share	0,00%	0,00%	0,00%	0,04%	0,00%	0,00%	0,00%	0,00%	0,00%	0,00%	0,00%	0,00%	0,00%	
	DB9	0	0	0	0	0	0	0	0	0	0			0	
	VANTAGE	0	0	0	1	0	0	0	0	0	0			1	
VIRAGE	0	0	0	0	0	0	0	0	0	0			0		
 BMW	Total	390	307	341	236	185	199	260	285	255	281	0	0	2.739	
	Share	10,62%	10,69%	10,28%	8,26%	6,86%	7,14%	7,79%	9,71%	9,26%	10,65%			9,17%	
	SÉRIE 1	0	0	0	1	0	0	0	0	0	0			1	
	SÉRIE 2	9	12	18	8	12	31	28	24	34	33			209	
	SÉRIE 3	19	9	30	27	18	32	27	41	20	19			242	
	SÉRIE 4	12	3	6	15	14	13	15	8	7	32			125	
	SÉRIE 5	13	17	12	8	9	15	10	17	6	5			112	
	SÉRIE 6	0	2	1	3	2	0	0	0	0	0			8	
	SÉRIE 7	3	1	1	1	2	0	3	7	3	4			25	
	I3	10	6	10	7	8	9	11	7	10	9			87	
	I8	0	0	0	0	0	0	2	1	0	0			3	
	X1	91	63	59	47	14	3	1	3	2	0			283	
	X3	5	3	4	0	2	0	1	1	0	1			17	
	X4	58	67	64	36	43	40	61	56	61	54			540	
	X5	58	48	51	27	14	16	40	59	61	67			441	
	X6	55	43	65	29	22	14	22	24	28	37			339	
	M135I	9	3	4	3	6	7	5	5	0	2			44	
	M2	0	0	0	0	4	0	5	4	0	3			16	
	M235I	8	5	3	3	3	2	2	3	1	0			30	
	M3 SEDAN	15	16	10	11	5	8	7	12	9	4			97	
	M4	3	1	1	1	0	4	4	3	1	3			21	
M5	2	2	0	2	0	0	2	3	0	0			11		
M6	11	1	1	4	0	2	3	4	2	3			31		
Z4	9	5	1	3	7	3	11	3	10	5			57		
 BYD	Total	0	1	0	1	0	2	1	3	2	0	0	0	10	
	Share	0,00%	0,03%	0,00%	0,04%	0,00%	0,07%	0,03%	0,10%	0,07%	0,00%			0,03%	
	E6	0	1	0	1	0	0	1	3	1	0			7	
T3	0	0	0	0	0	2	0	0	1	0			3		
 CHERY	Total	86	78	74	131	95	55	58	59	40	29	0	0	705	
	Share	2,34%	2,72%	2,23%	4,59%	3,52%	1,97%	1,74%	2,01%	1,45%	1,10%			2,36%	
	CELER	10	12	5	3	1	1	0	2	7	1			42	
	CELER SEDAN	3	5	5	7	1	0	1	0	0	0			22	
	CIELO HATCH	0	0	0	0	0	1	1	0	0	0			2	
	CIELO SEDAN	0	1	0	0	0	0	0	0	0	0			1	
	FACE	0	1	0	0	0	0	0	0	0	0			1	
	QQ	50	34	44	90	51	23	14	16	5	4			331	
	S-18	0	1	0	0	0	0	1	0	0	0			2	
	TIGGO	23	24	20	31	42	30	40	41	28	24			303	
	OUTROS	0	0	0	0	0	0	1	0	0	0			1	
	 FERRARI	Total	2	0	1	3	0	1	0	3	3	2	0	0	15
		Share	0,05%	0,00%	0,03%	0,11%	0,00%	0,04%	0,00%	0,10%	0,11%	0,08%			0,05%
308 GTS		0	0	0	0	0	0	0	0	0	0			0	
458		1	0	0	1	0	0	0	1	0	0			3	
488 GTB		0	0	1	0	0	1	0	1	0	1			4	
488 SPIDER		0	0	0	0	0	0	0	0	1	1			2	
CALIFORNIA		1	0	0	1	0	0	0	1	1	0			4	
f12 TDF		0	0	0	0	0	0	0	0	1	0			1	
FF		0	0	0	1	0	0	0	0	0	0			1	
F12 BERLINETTA		0	0	0	0	0	0	0	0	0	0			0	






EMPLACAMENTO DAS ASSOCIADAS ABEIFA - 2016

VEÍCULOS IMPORTADOS




MARCA/MODELO		jan	fev	mar	abr	mai	jun	jul	ago	set	out	nov	dez	Total
 GEELY	Total	73	26	82	18	19	18	15	23	20	23	0	0	317
	Share	1,99%	0,91%	2,47%	0,63%	0,70%	0,65%	0,45%	0,78%	0,73%	0,87%			1,06%
EC-7		19	13	48	6	9	7	5	10	9	10			136
GC2		54	13	34	12	10	11	10	13	11	13			181
GX2		0	0	0	0	0	0	0	0	0	0			0
 JAC MOTORS	Total	285	186	246	280	208	198	212	219	148	89	0	0	2.071
	Share	7,76%	6,48%	7,42%	9,80%	7,72%	7,10%	6,35%	7,46%	5,37%	3,37%			6,93%
A13 HACTH		0	0	0	0	0	0	0	0	0	0			0
J2		28	27	21	16	12	7	24	35	25	9			204
J3		52	33	36	26	23	27	27	18	7	0			249
J3 TURIN		88	45	34	37	46	20	31	34	21	5			361
J5		21	9	14	7	2	5	6	10	8	5			87
J6 2.0 5S		0	0	0	0	0	0	0	0	0	0			0
J6 2.0 7S		5	6	3	3	2	3	2	2	22	3			51
T 140		0	1	0	1	0	0	0	1	0	0			3
T 5		0	0	60	152	100	114	94	76	4	20			620
T 6		74	47	57	33	17	18	23	41	52	41			403
T 8		17	18	21	5	6	4	5	2	9	6			93
 JAGUAR	Total	51	49	83	40	60	49	64	54	77	78	0	0	605
	Share	1,39%	1,71%	2,50%	1,40%	2,23%	1,76%	1,92%	1,84%	2,80%	2,96%			2,03%
F-TYPE		3	0	3	0	0	1	4	2	1	0			14
F-PACE		0	0	0	0	0	2	13	0	44	44			103
XE		37	42	60	34	49	33	38	37	28	27			385
XE S		0	3	0	2	2	0	1	1	1	1			11
XF		11	4	17	4	9	11	5	11	3	6			81
XFR		0	0	0	0	0	1	3	2	0	0			6
XJ		0	0	3	0	0	1	0	1	0	0			5
XK		0	0	0	0	0	0	0	0	0	0			0
 KIA MOTORS	Total	1.032	840	790	759	767	807	1.276	854	728	995	0	0	8.848
	Share	28,10%	29,26%	23,82%	26,58%	28,45%	28,95%	38,24%	29,09%	26,43%	37,70%			29,63%
BONGO		88	97	119	117	100	86	120	107	136	120			1.090
CADENZA		3	1	5	6	2	1	1	1	0	2			22
CARENS		0	0	0	0	0	0	0	0	0	0			0
CARNIVAL		5	4	6	11	9	7	10	7	6	10			75
CERATO		104	134	135	134	142	161	156	198	176	118			1.458
MOHAVE		2	3	2	5	3	2	4	7	2	1			31
OPTIMA		12	6	10	7	5	6	5	4	3	5			63
PICANTO		340	233	141	141	127	95	147	133	148	118			1.623
QUORIS		0	1	1	0	0	0	3	0	0	0			5
SEDONA		0	0	0	0	0	1	0	0	0	0			1
SORENTO		60	36	39	44	43	56	146	107	49	69			649
SOUL		37	47	26	32	25	37	19	32	29	36			320
SPORTAGE		381	278	306	262	311	355	665	258	179	516			3.511
 LAMBORGHINI	Total	0	0	0	0	1	1	0	0	0	0	0	0	2
	Share	0,00%	0,00%	0,00%	0,00%	0,04%	0,04%	0,00%	0,00%	0,00%	0,00%			0,01%
GALLARDO		0	0	0	0	0	0	0	0	0	0			0
HURACAN		0	0	0	0	1	0	0	0	0	0			1
AVENTADOR		0	0	0	0	0	1	0	0	0	0			1

EMPLACAMENTO DAS ASSOCIADAS ABEIFA - 2016

VEÍCULOS IMPORTADOS

MARCA/MODELO		jan	fev	mar	abr	mai	jun	jul	ago	set	out	nov	dez	Total	
	LAND ROVER	Total	735	552	673	553	550	527	536	526	519	313	0	0	5.484
		Share	20,02%	19,23%	20,29%	19,36%	20,40%	18,90%	16,06%	17,92%	18,85%	11,86%			18,36%
	DEFENDER		0	1	0	0	0	0	2	0	2	0			5
	DISCOVERY 4		78	38	58	57	51	35	51	32	24	22			446
	DISCOVERY SPORT		392	314	349	258	245	266	260	284	308	179			2.855
	EVOQUE		199	146	179	170	192	165	135	144	132	56			1.518
	FREELANDER		0	0	0	0	0	0	0	0	0	0		0	
	RANGE ROVER		5	4	13	7	3	1	7	7	7	11		65	
	RANGE ROVER SPORT		61	49	74	61	59	60	81	59	46	45		595	
	LIFAN	Total	354	290	407	262	233	296	260	220	246	264	0	0	2.832
		Share	9,64%	10,10%	12,27%	9,17%	8,64%	10,62%	7,79%	7,49%	8,93%	10,00%			9,48%
	FOISON		57	57	67	55	45	41	42	41	35	31			471
	LF 320		0	0	1	1	0	0	0	0	0	0			2
	LF 530		65	40	97	74	58	78	66	45	62	54			639
	LF 620		0	0	1	0	0	0	0	0	0	0		1	
	X50		0	0	0	0	0	0	0	0	0	0		0	
	X60		232	193	241	132	130	177	152	134	149	179		1.719	
	MASERATI	Total	3	2	0	0	1	1	0	2	0	0	0	0	9
		Share	0,08%	0,07%	0,00%	0,00%	0,04%	0,04%	0,00%	0,07%	0,00%	0,00%			0,03%
	GRANTURISMO		1	0	0	0	0	1	0	0	0	0		2	
	QUATTROPORTE		2	0	0	0	0	0	0	0	0	0		2	
	GRAN CABRIO		0	0	0	0	1	0	0	0	0	0		1	
	Ghibli S Q4		0	2	0	0	0	0	0	2	0	0		4	
	MINI	Total	94	118	113	98	68	72	80	90	118	117	0	0	968
		Share	2,56%	4,11%	3,41%	3,43%	2,52%	2,58%	2,40%	3,07%	4,28%	4,43%			3,24%
	ONE		1	0	0	0	0	0	0	0	0	0		1	
	COOPER		7	9	1	7	12	4	3	5	9	15		72	
	COOPER 5P		5	6	6	6	4	3	9	8	5	5		57	
	COOPER S		38	45	28	19	18	18	28	25	30	40		289	
	COOPER S 5P		19	26	34	26	12	17	21	19	29	25		228	
	COOPER S PACEMAN		0	0	0	0	0	0	0	0	0	0		0	
	COOPER CLUBMAN S		2	2	5	2	9	11	7	9	13	9		69	
	COOPER S CABRIO		1	2	1	1	0	0	0	12	20	9		46	
	COOPER COUNTRYMAN		16	19	30	27	4	2	1	0	0	0		99	
	COOPER JCW		0	0	0	0	0	0	0	0	0	0		0	
	COOPER JCW ROADSTER		0	0	0	0	0	0	0	0	0	0		0	
	COOPER JCW CABRIO		0	0	0	0	0	0	0	0	0	0		0	
	COOPER JCW COUNTRYMAN		0	1	2	6	5	6	2	1	1	0		24	
	COOPER JCW PACEMAN		3	0	0	0	0	1	0	0	0	0		4	
	COOPER HATCH JCW 3P		2	8	6	4	4	10	9	11	11	14		79	
	COOPER S ROADSTER		0	0	0	0	0	0	0	0	0	0		0	
	COOPER RED BULL		0	0	0	0	0	0	0	0	0	0		0	
	PORSCHE	Total	61	56	53	66	71	89	101	124	93	94	0	0	808
		Share	1,66%	1,95%	1,60%	2,31%	2,63%	3,19%	3,03%	4,22%	3,38%	3,56%			2,71%
	911		7	1	4	2	8	11	21	24	19	8		105	
	911 TURBO		1	0	0	2	0	0	2	7	4	3		19	
	BOXSTER		3	4	0	0	9	5	3	16	15	24		79	
	CAYENNE		27	28	21	31	30	47	39	26	19	23		291	
	CAYMAN		4	2	2	5	5	2	2	7	1	1		31	
	MACAN		18	20	26	25	15	24	34	44	33	31		270	
	PANAMERA		1	1	0	1	4	0	0	0	2	4		13	

EMPLACAMENTO DAS ASSOCIADAS ABEIFA - 2016
VEÍCULOS IMPORTADOS

MARCA/MODELO		jan	fev	mar	abr	mai	jun	jul	ago	set	out	nov	dez	Total
 ROLLS ROYCE	Total	0	0	0	0	0	0	0	1	0	0	0	0	1
	Share	0,00%	0,00%	0,00%	0,00%	0,00%	0,00%	0,00%	0,03%	0,00%	0,00%			0,00%
GHOST		0	0	0	0	0	0	0	0	0	0			0
DROPHEAD		0	0	0	0	0	0	0	0	0	0			0
WRAITH		0	0	0	0	0	0	0	1	0	0			1
PHANTOM		0	0	0	0	0	0	0	0	0	0			0
 SUZUKI	Total	174	139	175	154	161	163	169	164	195	84	0	0	1.578
	Share	4,74%	4,84%	5,28%	5,39%	5,97%	5,85%	5,06%	5,59%	7,08%	3,18%			5,28%
GRAN VITARA		103	69	56	54	61	66	75	70	136	9			699
SWIFT		20	10	7	7	7	12	10	3	4	2			82
SX4		51	60	112	93	93	85	84	91	55	73			797
 VOLVO	Total	319	215	268	254	277	310	305	309	310	270	0	0	2.837
	Share	8,69%	7,49%	8,08%	8,89%	10,27%	11,12%	9,14%	10,52%	11,26%	10,23%			9,50%
S60		19	16	28	20	18	16	26	18	14	26			201
V40		56	21	42	36	49	65	51	39	47	31			437
V60		17	6	12	5	14	15	8	11	6	9			103
XC60		193	150	165	175	165	181	171	178	182	170			1.730
XC90		34	22	21	18	31	33	49	63	61	34			366
OUTROS	Total	13	12	11	0	0	0	0	0	0	0			36
TOTAL IMPORTADOS ...		3.672	2.871	3.317	2.856	2.696	2.788	3.337	2.936	2.754	2.639	0	0	29.866