











EMPLACAMENTO DAS ASSOCIADAS ABEIFA - 2016

VEÍCULOS IMPORTADOS






MARCA/MODELO		jan	fev	mar	abr	mai	jun	jul	ago	set	out	nov	dez	Total
 ASTON MARTIN	Total	0	0	0	1	0	0	0	0	0	0	0	0	1
	Share	0,00%	0,00%	0,00%	0,04%	0,00%	0,00%	0,00%	0,00%	0,00%	0,00%			0,00%
DB9		0	0	0	0	0	0	0	0	0				0
VANTAGE		0	0	0	1	0	0	0	0	0				1
VIRAGE		0	0	0	0	0	0	0	0	0				0
 BMW	Total	390	307	341	236	185	199	260	285	255	0	0	0	2.458
	Share	10,62%	10,69%	10,28%	8,26%	6,86%	7,14%	7,79%	9,71%	9,26%				9,03%
SÉRIE 1		0	0	0	1	0	0	0	0	0				1
SÉRIE 2		9	12	18	8	12	31	28	24	34				176
SÉRIE 3		19	9	30	27	18	32	27	41	20				223
SÉRIE 4		12	3	6	15	14	13	15	8	7				93
SÉRIE 5		13	17	12	8	9	15	10	17	6				107
SÉRIE 6		0	2	1	3	2	0	0	0	0				8
SÉRIE 7		3	1	1	1	2	0	3	7	3				21
I3		10	6	10	7	8	9	11	7	10				78
I8		0	0	0	0	0	0	2	1	0				3
X1		91	63	59	47	14	3	1	3	2				283
X3		5	3	4	0	2	0	1	1	0				16
X4		58	67	64	36	43	40	61	56	61				486
X5		58	48	51	27	14	16	40	59	61				374
X6		55	43	65	29	22	14	22	24	28				302
M135I		9	3	4	3	6	7	5	5	0				42
M2		0	0	0	0	4	0	5	4	0				13
M235I		8	5	3	3	3	2	2	3	1				30
M3 SEDAN		15	16	10	11	5	8	7	12	9				93
M4		3	1	1	1	0	4	4	3	1				18
M5		2	2	0	2	0	0	2	3	0				11
M6		11	1	1	4	0	2	3	4	2				28
Z4		9	5	1	3	7	3	11	3	10				52
 BYD	Total	0	1	0	1	0	2	1	3	2	0	0	0	10
	Share	0,00%	0,03%	0,00%	0,04%	0,00%	0,07%	0,03%	0,10%	0,07%				0,04%
E6		0	1	0	1	0	0	1	3	1				7
T3		0	0	0	0	0	2	0	0	1				3
 CHERY	Total	86	78	74	131	95	55	58	59	40	0	0	0	676
	Share	2,34%	2,72%	2,23%	4,59%	3,52%	1,97%	1,74%	2,01%	1,45%				2,48%
CELER		10	12	5	3	1	1	0	2	7				41
CELER SEDAN		3	5	5	7	1	0	1	0	0				22
CIELO HATCH		0	0	0	0	0	1	1	0	0				2
CIELO SEDAN		0	1	0	0	0	0	0	0	0				1
FACE		0	1	0	0	0	0	0	0	0				1
QQ		50	34	44	90	51	23	14	16	5				327
S-18		0	1	0	0	0	0	1	0	0				2
TIGGO		23	24	20	31	42	30	40	41	28				279
OUTROS		0	0	0	0	0	0	1	0	0				1
 FERRARI	Total	2	0	1	3	0	1	0	3	3	0	0	0	13
	Share	0,05%	0,00%	0,03%	0,11%	0,00%	0,04%	0,00%	0,10%	0,11%				0,05%
308 GTS		0	0	0	0	0	0	0	0	0				0
458		1	0	0	1	0	0	0	1	0				3
488 GTB		0	0	1	0	0	1	0	1	0				3
488 SPIDER		0	0	0	0	0	0	0	0	1				1
CALIFORNIA		1	0	0	1	0	0	0	1	1				4
f12 TDF		0	0	0	0	0	0	0	0	1				1
FF		0	0	0	1	0	0	0	0	0				1
F12 BERLINETTA		0	0	0	0	0	0	0	0	0				0

EMPLACAMENTO DAS ASSOCIADAS ABEIFA - 2016
VEÍCULOS IMPORTADOS




MARCA/MODELO		jan	fev	mar	abr	mai	jun	jul	ago	set	out	nov	dez	Total
 GEELY	Total	73	26	82	18	19	18	15	23	20	0	0	0	294
	Share	1,99%	0,91%	2,47%	0,63%	0,70%	0,65%	0,45%	0,78%	0,73%				1,08%
EC-7		19	13	48	6	9	7	5	10	9				126
GC2		54	13	34	12	10	11	10	13	11				168
GX2		0	0	0	0	0	0	0	0	0				0
 JAC MOTORS	Total	285	186	246	280	208	198	212	219	148	0	0	0	1.982
	Share	7,76%	6,48%	7,42%	9,80%	7,72%	7,10%	6,35%	7,46%	5,37%				7,28%
A13 HACTH		0	0	0	0	0	0	0	0	0				0
J2		28	27	21	16	12	7	24	35	25				195
J3		52	33	36	26	23	27	27	18	7				249
J3 TURIN		88	45	34	37	46	20	31	34	21				356
J5		21	9	14	7	2	5	6	10	8				82
J6 2.0 5S		0	0	0	0	0	0	0	0	0				0
J6 2.0 7S		5	6	3	3	2	3	2	2	22				48
T 140		0	1	0	1	0	0	0	1	0				3
T 5		0	0	60	152	100	114	94	76	4				600
T 6		74	47	57	33	17	18	23	41	52				362
T 8		17	18	21	5	6	4	5	2	9				87
 JAGUAR	Total	51	49	83	40	60	49	64	54	77	0	0	0	527
	Share	1,39%	1,71%	2,50%	1,40%	2,23%	1,76%	1,92%	1,84%	2,80%				1,94%
F-TYPE		3	0	3	0	0	1	4	2	1				14
F-PACE		0	0	0	0	0	2	13	0	44				59
XE		37	42	60	34	49	33	38	37	28				358
XE S		0	3	0	2	2	0	1	1	1				10
XF		11	4	17	4	9	11	5	11	3				75
XFR		0	0	0	0	0	1	3	2	0				6
XJ		0	0	3	0	0	1	0	1	0				5
XK		0	0	0	0	0	0	0	0	0				0
 KIA MOTORS	Total	1.032	840	790	759	767	807	1.276	854	728	0	0	0	7.853
	Share	28,10%	29,26%	23,82%	26,58%	28,45%	28,95%	38,24%	29,09%	26,43%				28,84%
BONGO		88	97	119	117	100	86	120	107	136				970
CADENZA		3	1	5	6	2	1	1	1	0				20
CARENS		0	0	0	0	0	0	0	0	0				0
CARNIVAL		5	4	6	11	9	7	10	7	6				65
CERATO		104	134	135	134	142	161	156	198	176				1.340
MOHAVE		2	3	2	5	3	2	4	7	2				30
OPTIMA		12	6	10	7	5	6	5	4	3				58
PICANTO		340	233	141	141	127	95	147	133	148				1.505
QUORIS		0	1	1	0	0	0	3	0	0				5
SEDONA		0	0	0	0	0	1	0	0	0				1
SORENTO		60	36	39	44	43	56	146	107	49				580
SOUL		37	47	26	32	25	37	19	32	29				284
SPORTAGE		381	278	306	262	311	355	665	258	179				2.995
 LAMBORGHINI	Total	0	0	0	0	1	1	0	0	0	0	0	0	2
	Share	0,00%	0,00%	0,00%	0,00%	0,04%	0,04%	0,00%	0,00%	0,00%				0,01%
GALLARDO		0	0	0	0	0	0	0	0	0				0
HURACAN		0	0	0	0	1	0	0	0	0				1
AVENTADOR		0	0	0	0	0	1	0	0	0				1

EMPLACAMENTO DAS ASSOCIADAS ABEIFA - 2016

VEÍCULOS IMPORTADOS

MARCA/MODELO		jan	fev	mar	abr	mai	jun	jul	ago	set	out	nov	dez	Total	
	LAND ROVER	Total	735	552	673	553	550	527	536	526	519	0	0	0	5.171
		Share	20,02%	19,23%	20,29%	19,36%	20,40%	18,90%	16,06%	17,92%	18,85%				18,99%
	DEFENDER		0	1	0	0	0	0	2	0	2				5
	DISCOVERY 4		78	38	58	57	51	35	51	32	24				424
	DISCOVERY SPORT		392	314	349	258	245	266	260	284	308				2.676
	EVOQUE		199	146	179	170	192	165	135	144	132				1.462
	FREELANDER		0	0	0	0	0	0	0	0	0				0
	RANGE ROVER		5	4	13	7	3	1	7	7	7				54
	RANGE ROVER SPORT		61	49	74	61	59	60	81	59	46				550
	LIFAN	Total	354	290	407	262	233	296	260	220	246	0	0	0	2.568
		Share	9,64%	10,10%	12,27%	9,17%	8,64%	10,62%	7,79%	7,49%	8,93%				9,43%
	FOISON		57	57	67	55	45	41	42	41	35				440
	LF 320		0	0	1	1	0	0	0	0	0				2
	LF 530		65	40	97	74	58	78	66	45	62				585
	LF 620		0	0	1	0	0	0	0	0	0				1
	X50		0	0	0	0	0	0	0	0	0				0
	X60		232	193	241	132	130	177	152	134	149				1.540
	MASERATI	Total	3	2	0	0	1	1	0	2	0	0	0	0	9
		Share	0,08%	0,07%	0,00%	0,00%	0,04%	0,04%	0,00%	0,07%	0,00%				0,03%
	GRANTURISMO		1	0	0	0	0	1	0	0	0				2
	QUATTROPORTE		2	0	0	0	0	0	0	0	0				2
	GRANCABRIO		0	0	0	0	1	0	0	0	0				1
	GHIBLI S Q4		0	2	0	0	0	0	0	2	0				4
	MINI	Total	94	118	113	98	68	72	80	90	118	0	0	0	851
		Share	2,56%	4,11%	3,41%	3,43%	2,52%	2,58%	2,40%	3,07%	4,28%				3,13%
	ONE		1	0	0	0	0	0	0	0	0				1
	COOPER		7	9	1	7	12	4	3	5	9				57
	COOPER 5P		5	6	6	6	4	3	9	8	5				52
	COOPER S		38	45	28	19	18	18	28	25	30				249
	COOPER S 5P		19	26	34	26	12	17	21	19	29				203
	COOPER S PACEMAN		0	0	0	0	0	0	0	0	0				0
	COOPER CLUBMAN S		2	2	5	2	9	11	7	9	13				60
	COOPER S CABRIO		1	2	1	1	0	0	0	12	20				37
	COOPER COUNTRYMAN		16	19	30	27	4	2	1	0	0				99
	COOPER JCW		0	0	0	0	0	0	0	0	0				0
	COOPER JCW ROADSTER		0	0	0	0	0	0	0	0	0				0
	COOPER JCW CABRIO		0	0	0	0	0	0	0	0	0				0
	COOPER JCW COUNTRYMAN		0	1	2	6	5	6	2	1	1				24
	COOPER JCW PACEMAN		3	0	0	0	0	1	0	0	0				4
	COOPER HATCH JCW 3P		2	8	6	4	4	10	9	11	11				65
	COOPER S ROADSTER		0	0	0	0	0	0	0	0	0				0
	COOPER RED BULL		0	0	0	0	0	0	0	0	0				0
	PORSCHE	Total	61	56	53	66	71	89	101	124	93	0	0	0	714
		Share	1,66%	1,95%	1,60%	2,31%	2,63%	3,19%	3,03%	4,22%	3,38%				2,62%
	911		7	1	4	2	8	11	21	24	19				97
	911 TURBO		1	0	0	2	0	0	2	7	4				16
	BOXSTER		3	4	0	0	9	5	3	16	15				55
	CAYENNE		27	28	21	31	30	47	39	26	19				268
	CAYMAN		4	2	2	5	5	2	2	7	1				30
	MACAN		18	20	26	25	15	24	34	44	33				239
	PANAMERA		1	1	0	1	4	0	0	0	2				9

EMPLACAMENTO DAS ASSOCIADAS ABEIFA - 2016
VEÍCULOS IMPORTADOS

MARCA/MODELO		jan	fev	mar	abr	mai	jun	jul	ago	set	out	nov	dez	Total
 ROLLS ROYCE	Total	0	0	0	0	0	0	0	1	0	0	0	0	1
	Share	0,00%	0,00%	0,00%	0,00%	0,00%	0,00%	0,00%	0,03%	0,00%				0,00%
GHOST		0	0	0	0	0	0	0	0	0				0
DROPHEAD		0	0	0	0	0	0	0	0	0				0
WRAITH		0	0	0	0	0	0	0	1	0				1
PHANTOM		0	0	0	0	0	0	0	0	0				0
 SUZUKI	Total	174	139	175	154	161	163	169	164	195	0	0	0	1.494
	Share	4,74%	4,84%	5,28%	5,39%	5,97%	5,85%	5,06%	5,59%	7,08%				5,49%
GRAN VITARA		103	69	56	54	61	66	75	70	136				690
SWIFT		20	10	7	7	7	12	10	3	4				80
SX4		51	60	112	93	93	85	84	91	55				724
 VOLVO	Total	319	215	268	254	277	310	305	309	310	0	0	0	2.567
	Share	8,69%	7,49%	8,08%	8,89%	10,27%	11,12%	9,14%	10,52%	11,26%				9,43%
S60		19	16	28	20	18	16	26	18	14				175
V40		56	21	42	36	49	65	51	39	47				406
V60		17	6	12	5	14	15	8	11	6				94
XC60		193	150	165	175	165	181	171	178	182				1.560
XC90		34	22	21	18	31	33	49	63	61				332
OUTROS	Total	13	12	11	0	0	0	0	0	0				36
TOTAL IMPORTADOS ...		3.672	2.871	3.317	2.856	2.696	2.788	3.337	2.936	2.754	0	0	0	27.227